

Resources & Training

Covered Functionality

Access Quick Links	2
Access Training	3
Access Social Media	
Access FAQs	



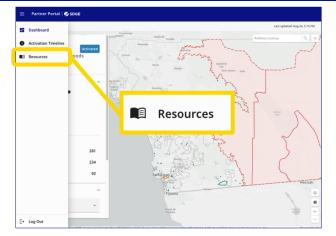
Access Quick Links

How to view the Resource Cards and Quick Links in the Partner Portal.

ACTION SCREENSHOT

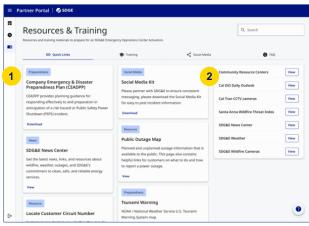
ASSOCIATED STEPS

View



From the homepage, navigate to the **Resources & Training** page by opening the **navigation drawer**and clicking the **Resources** icon.

View



The **Resources & Training** page opens to the **Quick Links** tab by default.

This tab features resources that will support you in messaging and preparing your communities for an emergency.

- On the left, there are **Resource Cards**. View or download the resource content by clicking the link at the bottom of the card.
- On the right, there is a list of frequently used **Links**. Click on the View button to open the link in a new browser tab.



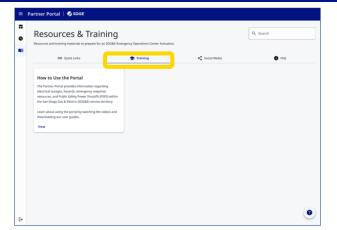
Access Training

How to view the Training resources in the Partner Portal.

ACTION SCREENSHOT

ASSOCIATED STEPS

View



To view in-portal training resources, click over to the **Training** tab.

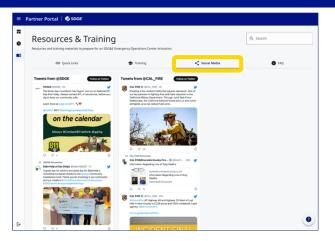
This tab features **links** and **videos** on how to use the Partner Portal.

Access Social Media

How to view the Social Media feed in the Partner Portal.

ACTION SCREENSHOT

View



ASSOCIATED STEPS

To view the social media feed, click over to the **Social Media** tab.

This tab features SDG&E's social media accounts that provide up-to-date information and resources for current events.

This tab also features social media accounts of Partner entities.



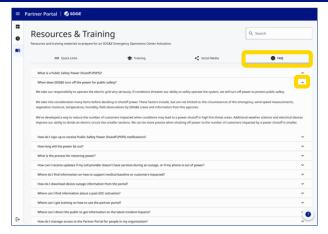
Access FAQs

How to view the Frequently Asked Questions in the Partner Portal.

ACTION SCREENSHOT

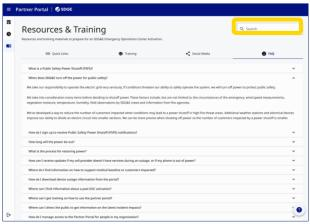
ASSOCIATED STEPS

View



To view Frequently Asked Questions, click over to the FAQ tab. Select a question from the list to reveal and read its answer.

Search



To find something more quickly, type key words into the **Search Bar** on the top right of the screen.